NOTES:

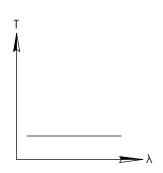
- SUBSTRATE
- 2. SURFACE S2 TO BE PARALLEL WITH SURFACE S1 TO WITHIN 5 arcsec
- 3. COATING (APPLY ACROSS COATING APERTURE) OPTICAL DENSITY = 0.5± 10% FROM 250 - 700

S1: PROPRITARY N.D.

S2: NONE

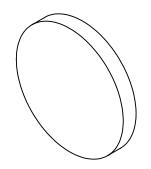
4. FINE GRIND SURFACE

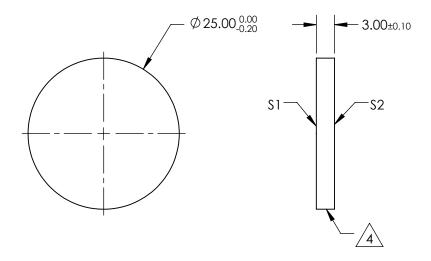
- 5. POWER, IRREGULARITY, AND SURFACE QUALITY SPECIFICATIONS APPLY ACROSS CLEAR APERTURE
- 6. TRANSMITTED WAVEFRONT DISTORTION P-V @ 632.8nm: $\leq \lambda/4$
- 7. ROHS COMPLIANT



UV-VIS NEUTRAL DENSITY FILTER







SPECIFICATIONS SUBJECT TO CHANGE WITHOUT NOTICE DIMENSIONS ARE FOR REFERENCE ONLY

	\$1	S2		
SHAPE	PLANO	PLANO		
SURFACE QUALITY	40-20	40-20		
CLEAR APERTURE	Ø20	Ø20		
COATING APERTURE	Ø20	Ø20		
BEVEL	PROTECTIVE AS NEEDED	PROTECTIVE AS NEEDED		

				Edmund Optic	S®
	THIRD ANGLE PROJECTION		TITLE	OD 0.5, Ø25mm, UV-VIS ND FILTER	
D	ALL DIMS IN	mm	DWG NO	47206	SHEET 1 OF 1