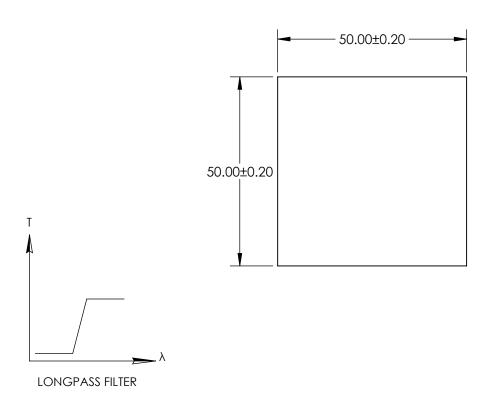
2. SURFACE S2 TO BE PARALLEL TO SURFACE S1 TO WITHIN 1 ARCMIN

DO NOT MANUFACTURE PARTS TO THIS DRAWING



г	7
3.00±0.20 —	-

	VALUE
SHAPE	PLANO
CUT-ON WAVELENGTH (nm)	630 ±6
PASSBAND LIMIT 1 (nm)	710
STOPBAND LIMIT (nm)	540
SURFACE QUALITY	60-40
CLEAR APERTURE	48.50 x 48.50
BEVEL MAX FACE	PROTECTIVE AS NEEDED

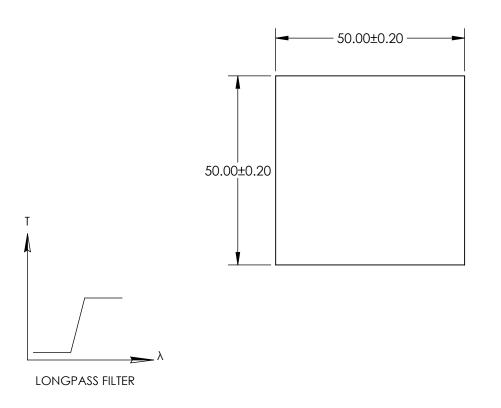
SPECIFICATIONS SUBJECT TO CHANGE WITHOUT NOTICE DIMENSIONS ARE FOR REFERENCE ONLY

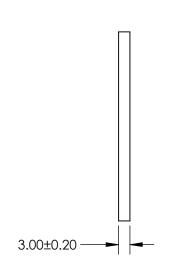
	Edmund	Optics®

THIRD ANGLE _ PROJECTION	$\bigoplus \Box$	TITLE	SCHOTT RG630 50 x 50mm COLORE LONGPASS FILTER, 3mm THK	:D
ALL DIMS IN	mm	DWG NO	14516	SHEET 1 OF 1

2. SURFACE S2 TO BE PARALLEL TO SURFACE S1 TO WITHIN 1 ARCMIN

FOR INFORMATION ONLY:
DO NOT MANUFACTURE
PARTS TO THIS DRAWING





	VALUE
SHAPE	PLANO
CUT-ON WAVELENGTH (nm)	665 ±6
PASSBAND LIMIT 1 (nm)	750
STOPBAND LIMIT (nm)	580
SURFACE QUALITY	60-40
CLEAR APERTURE	48.50 x 48.50
BEVEL MAX FACE	PROTECTIVE AS NEEDED

SPECIFICATIONS SUBJECT TO CHANGE WITHOUT NOTICE DIMENSIONS ARE FOR REFERENCE ONLY

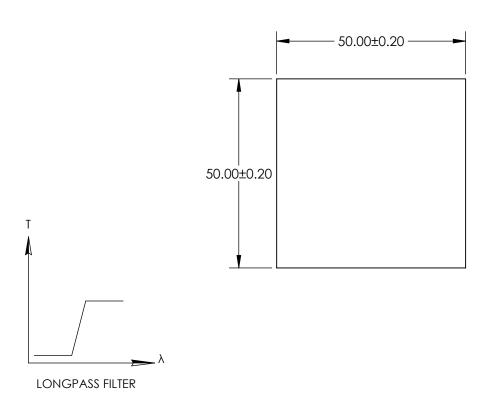
	Edmund	Optics®

THIRD ANGLE PROJECTION	TITLE	SCHOTT RG665 50 x 50mm COLORED LONGPASS FILTER, 3mm THK
------------------------	-------	--

ALL DIMS IN mm DWG NO 14522 SHEET 1 OF 1

2. SURFACE S2 TO BE PARALLEL TO SURFACE S1 TO WITHIN 1 ARCMIN

DO NOT MANUFACTURE PARTS TO THIS DRAWING



3.00±0.20 —	

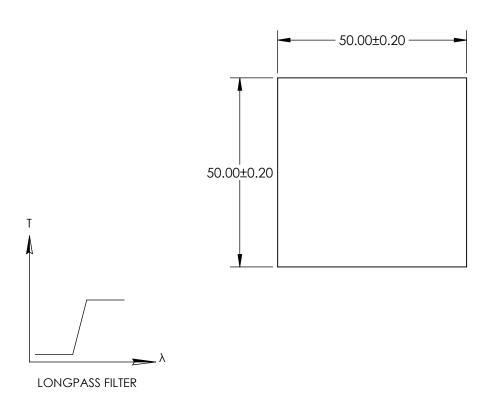
	VALUE
SHAPE	PLANO
CUT-ON WAVELENGTH (nm)	695 ±6
PASSBAND LIMIT 1 (nm)	780
STOPBAND LIMIT (nm)	610
SURFACE QUALITY	60-40
CLEAR APERTURE	48.50 x 48.50
BEVEL MAX FACE	PROTECTIVE AS NEEDED

SPECIFICATIONS SUBJECT TO CHANGE WITHOUT NOTICE DIMENSIONS ARE FOR REFERENCE ONLY

	Edmund	Optics®

THIRD ANGLE PROJECTION	$\Diamond \Box$	TITLE	SCHOTT RG695 50 x 50mm COLOREI LONGPASS FILTER, 3mm THK	
ALL DIMS IN	mm	DWG NO	14525	SHEET 1 OF 1





3.00±0.20 —	•	

	VALUE
SHAPE PLANO	
CUT-ON WAVELENGTH (nm)	715 ±9
PASSBAND LIMIT 1 (nm)	810
STOPBAND LIMIT (nm) 620	
SURFACE QUALITY 60-40	
CLEAR APERTURE 48.50 x 48.50	
BEVEL MAX FACE PROTECTIVE AS NEEDED	

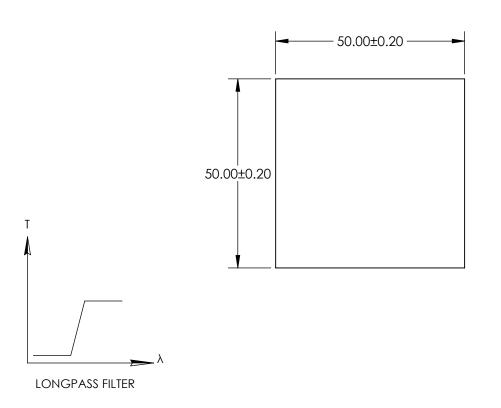
SPECIFICATIONS SUBJECT TO CHANGE WITHOUT NOTICE DIMENSIONS ARE FOR REFERENCE ONLY

	Edmund	Optics®

THIRD ANGLE PROJECTION	$\phi \lhd$	TITLE	SCHOTT RG715 50 x 50mm COLORE LONGPASS FILTER, 3mm THK	:D
ALL DIMS IN	mm	DWG NO	14528	SHEET 1 OF 1

2. SURFACE S2 TO BE PARALLEL TO SURFACE S1 TO WITHIN 1 ARCMIN

FOR INFORMATION ONLY:
DO NOT MANUFACTURE PARTS TO THIS DRAWING



3.00±0.20 —	-	_ <b> </b>

	VALUE	
SHAPE	PLANO	
CUT-ON WAVELENGTH (nm)	780 ±9	
PASSBAND LIMIT 1 (nm)	900	
STOPBAND LIMIT (nm)	610	
SURFACE QUALITY	60-40	
CLEAR APERTURE	48.50 x 48.50	
BEVEL MAX FACE PROTECTIVE AS NEEDED		

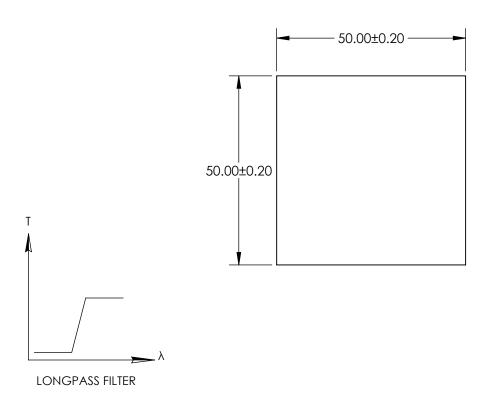
SPECIFICATIONS SUBJECT TO CHANGE WITHOUT NOTICE DIMENSIONS ARE FOR REFERENCE ONLY


	Edmund	Optics®

THIRD ANGLE PROJECTION	$\phi \Box$	TITLE	SCHOTT RG780 50 x 50mm COLORE LONGPASS FILTER, 3mm THK	ED
ALL DIMS IN	mm	DWG NO	14534	SHEET 1 OF 1

2. SURFACE S2 TO BE PARALLEL TO SURFACE S1 TO WITHIN 1 ARCMIN

PARTS TO THIS DRAWING





	VALUE
SHAPE PLANO	
CUT-ON WAVELENGTH (nm)	830 ±9
PASSBAND LIMIT 1 (nm)	950
STOPBAND LIMIT (nm) 670	
SURFACE QUALITY 60-40	
CLEAR APERTURE 48.50 x 48.50	
BEVEL MAX FACE PROTECTIVE AS NEEDED	

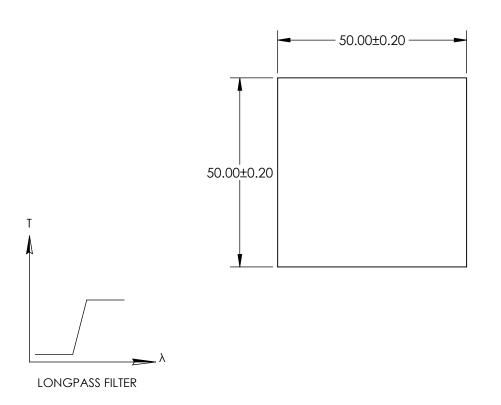
SPECIFICATIONS SUBJECT TO CHANGE WITHOUT NOTICE DIMENSIONS ARE FOR REFERENCE ONLY

	Edmund	Optics®

THIRD ANGLE PROJECTION	$\Diamond \lhd$	TITLE	SCHOTT RG830 50 x 50mm COLORE LONGPASS FILTER, 3mm THK	ED .
ALL DIMS IN	mm	DWG NO	14537	SHEET 1 OF 1

2. SURFACE S2 TO BE PARALLEL TO SURFACE S1 TO WITHIN 1 ARCMIN

DO NOT MANUFACTURE PARTS TO THIS DRAWING



3.00±0.20 —	<u> </u>

	VALUE	
SHAPE	PLANO	
CUT-ON WAVELENGTH (nm)	850 ±9	
PASSBAND LIMIT 1 (nm)	700	
STOPBAND LIMIT (nm)	950	
SURFACE QUALITY	60-40	
CLEAR APERTURE	48.50 x 48.50	
BEVEL MAX FACE	PROTECTIVE AS NEEDED	

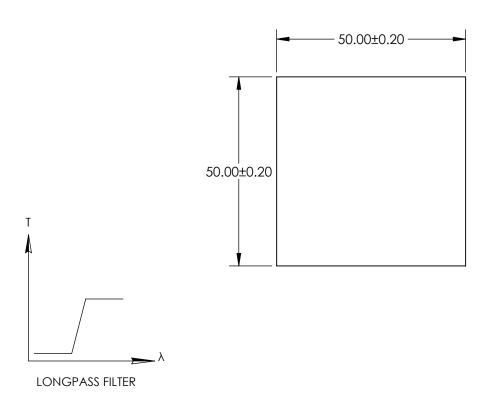
SPECIFICATIONS SUBJECT TO CHANGE WITHOUT NOTICE DIMENSIONS ARE FOR REFERENCE ONLY


	Edmund	Optics®

THIRD ANGLE _ PROJECTION	THIRD ANGLE PROJECTION	TITLE	SCHOTT RG850 50 x 50mm COLORED LONGPASS FILTER, 3mm THK		
ALL DIMS IN	mm	DWG NO	14540	SHEET 1 OF 1	

2. SURFACE S2 TO BE PARALLEL TO SURFACE S1 TO WITHIN 1 ARCMIN

PARTS TO THIS DRAWING





	VALUE
SHAPE	PLANO
CUT-ON WAVELENGTH (nm)	1000 ±6
PASSBAND LIMIT 1 (nm)	1300
STOPBAND LIMIT (nm)	730
SURFACE QUALITY	60-40
CLEAR APERTURE	48.50 x 48.50
BEVEL MAX FACE	PROTECTIVE AS NEEDED

SPECIFICATIONS SUBJECT TO CHANGE WITHOUT NOTICE DIMENSIONS ARE FOR REFERENCE ONLY

e	®	Edmund	Optics®

THIRD ANGLE PROJECTION	$\phi$	TITLE	SCHOTT RG1000 50 x 50mm COLOR LONGPASS FILTER, 3mm THK	ED
ALL DIMS IN	mm	DWG NO	14543	SHEET 1 OF 1